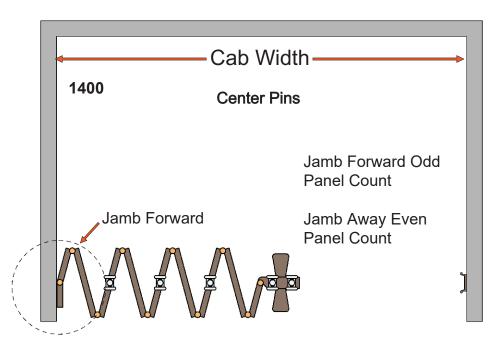
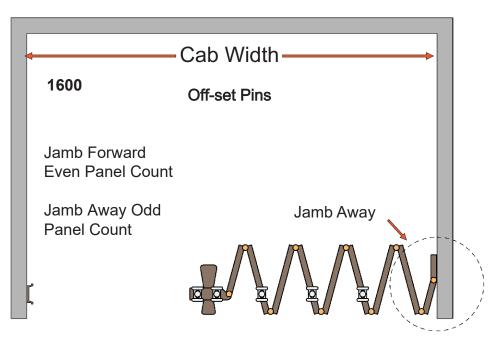
Elevator Door Quote Form *OUALIT*) Date: Ship To: PO# PRODUCTS. INC. Sidemark Merrimac Avenue • Niles, • Illinois • 60714 Ordered By 847-581-0085 • Fax 847-581-0095 • www.qualityelev.com Phone Series Size (Opening) Hardwoods Vinyls Color Hard-Visi-Panel Connector Track Sidestrips Cherry, Dark Oak, Height Width **Options** fold Latch ware Light Oak, Walnut, 1400 Center Wheels 1600 Off-set Wheels Mahogany, Teak (with Sides Fire Core Lt Oak & Ch. brown connector): Chalk, Amethyst. Center Wheels Off-set Wheels Cherry, Maple, Jamb Forward Thumb turn Two White (with White Gold (extra cost) Gold (extra cost) Gold (extra cost) Mahogany, Walnut Jamb Away connector); Gray (with Stain Right Stack (with Brown Unfinished Left Stack Silver connector); connector); Alder, Quantity Birch, Maple, Natural Bronze Bronze Inches Bronze Inches Brown Birch, Oak (with White Silver Oak, Rattan, Tahiti, Sand Clear Sand Sand connector); Tan (with Sand Special connector) VISIFOLD Supply Sample for Special Stain / Paint **Special Instructions:** ALUMIFOLD **Indicate Hardware and Connector Colors** Acrylic Panel Placement Unfinished or Special Stain / Paint Hinge Hardware Color Panel Connector Color **Panel Style Panel Color** Quantity Perforated **Bronze Bronze** Brown Sand Starting Clear Panel Solid Clear From Lead Post White Gold Gold 240 Interlocking Jamb Opening Width Opening Width Opening Height Opening Height Left Stack Right Stack Centered Off-set Wheels Jamb Forward Jamb Away Standard 04/30/2019

Woodfold 1400&1600 Accordion Door Measurement Guide

The width of the door is the same as the Cab Width if there is a pocket increase the door width to include pocket depth





HANDING IS DETERMINED STANDING ON THE OUTSIDE OF THE CAB

- ⇒ Left Hand Stack or Right Hand Stack?
- Keep in mind: ⇒ Jamb Forward or Jamb Away?
 - ⇒ Center Pins or Offset Pins?

AccDoor-ElevatorGateMeasurementGuide.pdf & .cdr





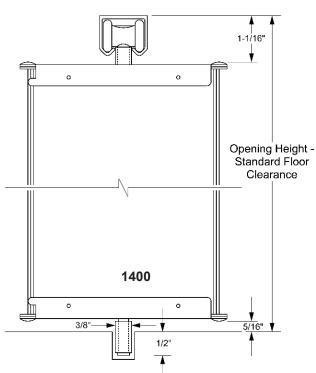






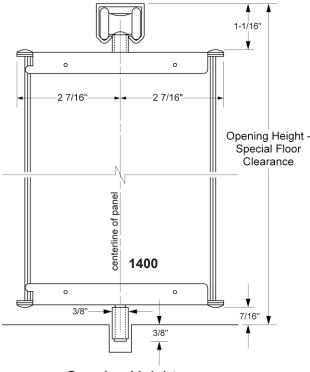
Woodfold 1400/1600 Accordion Door Measurement Guide

The height of the door is commonly measured one of these ways:
ALWAYS PROVIDE THE CAB HEIGHT NOT THE DOOR HEIGHT - DOORS ARE MADE TO
FIT INTO THE CAB



Opening Height with Standard Floor Clearance

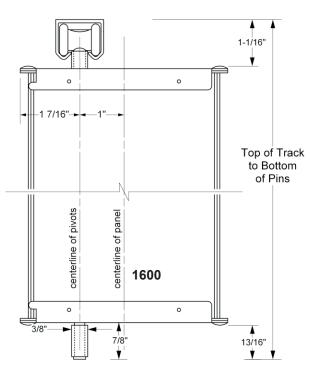
Floor slot dimensions by others



Opening Height with Special Floor Clearance

Floor slot dimensions by others

Wheels and Pins are not adjustable



Top of Track to Bottom of Pins (Offset Wheel Shown)

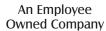
Floor slot dimensions and floor clearance by others

AccDoor-ElevatorGateMeasurementGuide.pdf & .cdr











woodfold.com/accordion